JOURNAL OF CONTEMPORARY RESEARCH (JOCRES)

RESEARCH ARTICLE VOL. 2 (1) IS

ISSN:2814-2241

www.unicrossjournals.com

Date Accepted: 30th June, 2023

Pages 118 - 136

INVESTIGATION AND COMPARISON OF SOME ENGINEERING PROPERTIES OF BASALT AND STEEL FIBRE

Antigha, R.E.; Ogarekpe, N.M; and Esu, E.O.

Department of Civil Engineering, Cross River University of Technology (Crutech), Calabar Corresponding Author: richard.antigha@crutechedu.ng

Abstract

Basalt is a solid, compact igneous rock which is formed when volcanic lava cools adequately to the point of solidification. It is found in many parts of the globe. It is mainly used as crushed rock in building and highway engineering. Both the staple and continuous type of fibres can be manufactured from basalt rocks. This study was aimed at investigating the observed properties of basalt fibre, and comparing same with that of the steel fibre in order to obtain their various performance levels, make comparisons and, if possible, explore the opportunity or otherwise, of replacing steel fibre with basalt. Sieve analyses, tensile tests, flexural tests, heat tests etc. were all carried out on the basalt and steel samples. The results showed that although both basalt fibre and steel are viable for use in concrete construction works, concrete with steel reinforcement provided more strength to a structure. Flexural test on the beam samples both with mixture of basalt fibre and steel reinforcement were found adequate for use in concrete structures. It is recommended that although expensive, heated samples at 28days should be employed in construction work as this yielded more strength both for steel bars and basalt fibres.

1. Introduction

Sequel to increase in urbanization and construction works in the world, which have resulted in greater demand for construction materials, hence the use of eco – friendly materials in construction. Basalt is a solid, compact igneous rock. Basalt is obtained from Basalt rock found around the world. The crushed rock used in industrial and highway engineering. Basalt can be used in manufacturing of fine and ultrafine fibers known as Basalt fibers. These fibers are superior as they possess excellent properties such as sound insulation, heat and vibration and stability. Basalt fibre has resistance to high temperature and possesses durability, as well as strength. Basically, basalt can be found in continuous fibers having unique mechanical and chemical properties, requiring resistance against high temperature, acid, solvent resistance, durability and low water absorption.

As it is well known due to its significant mechanical properties, basalt is utilized as fibre in the composite materials, and is known as basalt fibre reinforced polymer composite (BFRP). Basalt is a characteristic material that is obtained from volcanic rock affected by solidified magma, at temperature around 1500C to 1700C. Consequently, it might be necessary to design high voltage towers such as steel towers in future with basalt.

As said earlier, there has been a recent increase in the use of eco-friendly materials in construction. There is presently widespread interest in the use of natural fibers as reinforcement materials produce to lightweight, cheaper polymer composites. Therefore, it is required to use new type of materials that has high strength as well as light and minimum risk of corrosion. At present bigger lamp posts and telephone poles have been designed with steel and wood for years and there is need of new type of materials which is light, strong, with less risk of corrosion. The structural designers are looking for new types of materials for building, bridges and windmills. The density of basalt is approximately one third that of density of steel, which indicates that BFRP is lighter, and a stronger materiel compared to steel weight-wise.

Basalt is the most common rock type in the earth's crust (the outer 10 to 50 km). Basaltic

Magma is commonly produced by direct melting of the earth's mantle, the region of the earth below the outer crust. The ocean floor is mostly made of basalt. Huge outpourings of lava called "flood basalts" are found on many continents. In Nigeria Basalt can be found in locations: Bachit basalt the following formation, Ikom columnar basalt and the Kahwang rock formation as shown in Figure 1. Basalt is a very hard material with 8.5 Mohs on the hardness Mohs scale; this property greatly affects its resistance to abrasion in concrete.

Basalt fibre is a material made from extremely fine fibres of basalt. The manufacture of the basalt fibre is by melting the quarried basalt rock. The molten rock is then extruded through small nozzles to produce continuous filaments of basalt fibre. The basalt fibres do not contain any other additives in a single producing process, which gives additional advantage in cost. It is known that basalt fibres have better tensile strength than E-glass fibres, greater failure strain than carbon fibres as well as good resistance to chemical attack, impact load and fire with less poisonous fumes (Chiadighikaobi & Emiri 2018).







Fig. 1: Basalt Fibre Specimen

Many structures in Nigeria and around the world are facing severe problems of deterioration resulting in poor serviceability. This occurs as a result of several environmental factors, increase in loading, age of the structure and corrosion. Between 1987 and 1993, 200,000 tons of epoxy coated steel rebar have been used in bridge decks. A significant amount of the epoxy coated steel rebars have degraded. This gives an idea of the significant financial implications associated with the replacement of the existing structures with the new fibres, alongside the associated cost-benefits. This justifies the need for the introduction of steel and basalt fibres in the civil engineering structural application. This situation has triggered the comprehensive and extensive research on the properties, advantages, and applications of the fibres. Another significance of this research is the fact that it would provide sufficient background for the future study of long-term behaviour of the steel and basalt fibres as reinforcement materials. The study of the fundamental properties of any new material can be regarded as the prerequisite for any detailed study of that material.

One of the benefits of using Fibre Reinforced Polymer (FRP) as a strengthening material in concrete is that it is noncorrosive. In places where concrete structures are close to the sea, like houses or bridges, the maintenance of the concrete is needed on regular basis. In such conditions the common rebar is in constant danger of corrosion and therefore could become weak and hazardous in a short period of time.

The objective of this research was to thoroughly understudy basalt and steel fibre reinforcements as well as the effect of temperature on them. The goal was to replace conventional steel reinforcement in part or

completely with fibres in construction works and load carrying structures. To reach the objectives mentioned above, experimental work was done which included investigating and evaluating the fresh and hardened properties of concrete reinforced with different types of fibres, namely steel fibres, and basalt fibres. Also, there was a comparison between steel and basalt fibres to find out which of the two fibre types gave a better overall performance. Several test including; compression, tension, flexural strength and modulus of elasticity methods was conducted to determine some engineering properties of fibre-reinforced concretes. The mechanical behaviour of concrete was enhanced with the inclusion of basalt fiber. Basalt fibre has the capacity to postpone the appearance and propagation of cracks as well as increase the compressive and tensile strength of concrete.

Steel fibre reinforced concrete behaviour can be classified into three groups namely; fibre volume, percentage and fibre effectiveness. Laboratory test done by many researchers have shown that the use of steel fibres in concrete reinforcement helps to increase the total energy that can be absorbed, (Johnston, 1974). The use of steel fibres has also been known to improve flexural, shear and impact strength as well as the fatigue properties of the concrete. There are different types of steel fibres and they can be basically classified into four groups depending on the manufacturing process.

2.0: Methodology

The individual materials, their composition, mix, manufacturing processes, curing, etc. are important factors that determine the structural and engineering properties of the concrete mix. This makes them of outmost importance during the course of analysis. There are several processes involved in the preparation of the specimen for the needed experimental research. The tests that were carried out were for both fresh and hard samples, and the following processes were employed to prepare the samples for testing: Batching of individual materials (measurement according to standard quantities); mixing of concrete; casting of specimen; compaction; age of test.

2. Mixing of Concrete

This was done by mass. Mixing by mass is professionally preferable as it eliminates errors due to the variations contained in a specific volume. Hand mixing was used. The various quantities of the components were measured (excluding water) and mixed until there was an even distribution of the materials. Water was then added in batches until the desired consistency was achieved.

2.2 Casting of Specimen

Square, cylindrical and beam casting mould made of cast iron were used. Grease was used to oil the inner part of the cubes to aid in easy removal of the concrete cubes. The specimens were then cast in 3 equal layers and properly compacted in order to avoid honeycombs.

2.3 Compaction

In compacting, a tamping rod of 16mm diameter was used to compact the specimen. 35strokes were done in all parts of the cube to ensure proper compacting.

2.4 Age of Test

The cube was then immersed completely in water (curing) for the recommended time for a test and brought out only when the test was to be carried out. The time frame ranged from 1dayto 28days. To achieve the set out objectives, the following laboratory tests were performed: Slump test, Density test, Flexural strength, Impact test, Heating test

3.1: Concrete Slump Test

Slump is a test on fresh concrete to find out its workability. Slump tests measures the consistency of fresh concrete before it sets. It is performed to check the workability of freshly made concrete, and therefore the ease with which the concrete flows. It can also be used as an indicator of improperly mixed batch.

Apparatus: Slump cone, Tamping rod, Slump test base, Slump cone filling funnel, K-slump tester, Aluminum round bottom sample scoop, Measuring tape, Scrub brush.

Procedures: The internal surface of the mould (cone) was cleaned thoroughly and freed from superfluous moisture and any set of concrete and placed on a smooth, horizontal, rigid and non-absorbent surface (slump test base). It was held firmly in place during the filling process. The mould was then filled in four layers, each approximately one-quarter of the height of the mould. Each layer was tamped with twenty-five strokes with the tamping rod; the strokes been distributed in a uniform manner over the cross section of the mould and the second and subsequent layers penetrated into the underlying layers. The bottom layer was tamped throughout its depth. After the top layer was tamped, the concrete was struck off level with a trowel so that the mould was exactly filled. After that, the surface of the concrete was compacted by means of screeding and rolling motion of the tamping rod. Any mortar which may have escaped out from between the mould and the base plate was cleaned out and the mould removed from the concrete by raising it slowly and carefully

3.0: Experimental Analysis

in a vertical direction. The concrete then subsided and the slump was then measured by determining the difference between the height of the mould and the height of the highest point of the specimen tested.

3.2: Interpretation of Results:

The slumped concrete took various shapes and, according to the profile of slumped concrete,

The slump was termed as 'true slump' (concrete simply subsides, keeping more or less to shape),

'Shear slump' (the top portion of the concrete shears off and slips sideways) or 'collapse slump' (the concrete collapses completely). If a shear or collapse slump is achieved, a fresh sample should be taken and the test repeated. Only a true slump is of any use in the test. A collapse slump will generally mean the mix is too wet or that it is a high workability mix, for which the slump test is not appropriate. The following values can be used to determine if the workability of the concrete is adequate;

3.3: Workability Compaction Factor Slump (mm)

Very low 0.78 0 – 25

Low $0.85\ 25-50$

Medium 0.92 50 - 100

High 0.95 100 - 175

3.4: Density Test

Density is also known as the unit weight. This was measured using a Type B pressure meter to verify the agreement with the project mix.

Apparatus: Container of known volume, weighing balance

Procedures: a container of known volume and weight is filled with concrete and then

weighed. Subtract the empty container weight from the full container weight to get the weight of the concrete. Then divide the weight of the concrete by the volume of container to get the density or fresh unit weight of the concrete.

Density = (W 1 W 2)/V

Where W 1 = weight of container with concrete

W 2 = Weight of empty container

V = Volume of container

3.3.3 Flexural strength

The flexural strength is the ability to withstand bending. It is determined using beam specimens. After casting and curing, the beam was then placed on the flexure test machine provided with a steel roller mounted at a specific distance away from each other. The load to be applied was then divided equally between the two sides and the roller placed at the mid-point in such a manner that the load is applied axially and without subjecting the specimen to any torsional stress or restraint. The flexural strength is then given by;

F b = or

Where, a = distance between the line of fracture and the nearer support, measured on the centre line of the tensile side of the specimen

b = width of specimen (cm)

d = failure point depth (cm)

l = supported length (cm)

p = maximum load (kg)

3.3.4 Impact Test

To determine the aggregate impact value of coarse aggregate

 Table 1: Particle Size Distribution for the Aggregates Used

PARTICLE SIZE DISTRIBUTION

DESCRIPTION: 19.0mm

SIEVE SZES	WEIGH T RETAIN ED (g)	CUMULATI VE WEIGHT RETAINED (g)	% RETAIN ED	% CUMULAT IVE	% PASSIN G
20mm	20	20	1.3	1.3	98.7
14mm	954	974	63.4	64.8	35.2
10mm	166	1140	11.0	75.8	24.2
6.3mm	307	1447	20.4	96.2	3.8
4.75mm	38	1485	2.5	98.7	1.3
3.35mm	14	1499	0.9	99.7	0.3
2.36mm	3	1502	0.2	99.9	0.1
1.18mm	2	1504	0.1	100.0	
600μ					
425μ					
300µ					
212µ					
150μ					
75/63µ					
Passing 63µ					
Total					

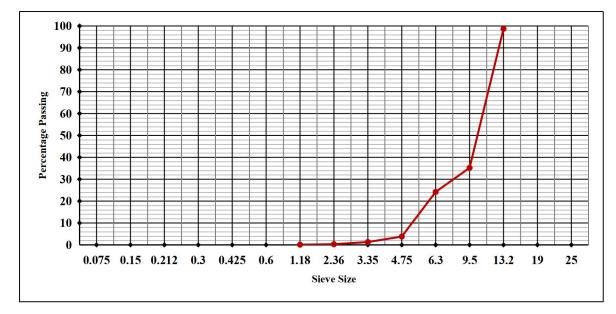


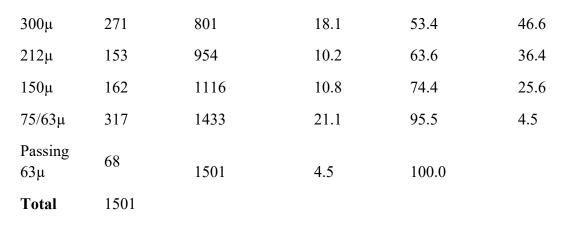
Figure 2: Result of Sieve Analysis

Table 2: Particle Size Distribution for the River Sand Used

PARTICLE SIZE DISTRIBUTION

DESCRIPTION: Crushed Sand

SIEVE SZES	WEIGH T RETAIN ED (g)	CUMULATI VE WEIGHT RETAINED (g)	% RETAIN ED	% CUMULAT IVE	% PASSIN G
20mm					
14mm					
10mm					
6.3mm					100.0
4.75mm	6	6	0.4	0.4	99.6
3.35mm	38	44	2.5	2.9	97.1
2.36mm	55	99	3.7	6.6	93.4
1.18mm	155	254	10.3	16.9	83.1
600μ	228	482	15.2	32.1	67.9
425μ	48	530	3.2	35.3	64.7



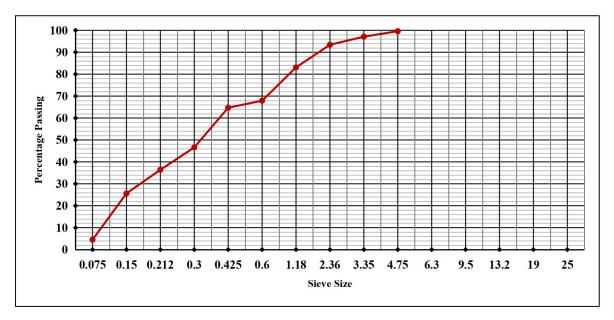


Figure 3: Result of Sieve Analysis

S/No	Bar	Length	Find	Elongation	Yield	Yield	Max	Max	Average
	Diameter	of test	length	(%)	Diameter	Stress	Load	Stress	Stress
	(mm)	piece	of test		(mm)	(N/mm^2)	(KN)	(N/mm^2)	(N/mm^2)
		(mm)	piece						
			(mm)						
Ι	HYS 10	350	399	14.00	9.50	30	38	483.77	
									492.26
II	HYS 10	350	400	14.29	9.50	31	40	509.23	492.20
									_
III	HYS 10	350	399	14.00	9.50	30	38	483.77	

Eqn 2

-

Formula used:

• For Elongation:
$$\frac{Final Length - initial length}{initial length} x \, 100$$
 - Eqn 1

• FOR STRESS:=
$$\frac{load(P)}{area(A)}$$
 N/mm²

Where, $A = \pi(d^2)$ and $\pi = 3.142$ 4

Table 4: Tensile Strength Test for Basalt Prepared Samples.

S/	Sample	Original	Final	Elongation	Yield	Max	Stress	Strai
Ν	thickness (mm)	Gauge length (mm)	lengt h test piece (mm)	(%)	thicknes s (mm)	Load (KN)	(N/m m ²)	n
1	0.7	165	172	4.42	0.6	19	383.84	1.04
2	0.7	165	171	3.64	0.6	17	343.43	1.04
3	0.7	165	170	3.03	0.5	14	282.83	1.03

Below formula were used to obtain the above data

• For stress:=
$$\frac{load(P)}{area(A)}$$
 N/mm² Eqn3

Where, $A = L \times B$

• For Strain: $=\frac{change in length}{original length}$ - Eqn 4

Flexural Test for Basalt Fibre (Bs) Samples (Beams)

No	Т	beams:		
Mixed	proportion	&	how	measured:
	ORDINA	RY PORTLAND CEMEN	IT	
Туре		of		cement:
		CRUSHED AGGRE	GATE (<u>3</u> ")	

Coarse	aggregate	(type) SHARP SA	<u>ND (4.75MM-</u> 63µ	of)		grading):
Fine	aggregate	(type		of		grading):
Mixing time: Mix	3 LAYERS, 25 BLOWS			_ Hand	Mixed: <u>M</u>	<u>lechanical</u>
Details of mixe 1983.	d:		(compaction) to	o British	standard	1880,108,
Weight/Qty Fibre:	IMMER	of			_	Basalt
Method		of				curing:
Formula used:F	$T = \frac{PL}{bd^2}$	-Eqn 5				
Where:						
F = flexural Stren	ngth					
P= failure load (1	N)					
l= length of the b	beam					
b= Breadth of the	e of the specimen					
d= depth (height))					

Table 5: Age of Beams for 3 Days

S/N	Age of	Depth of	Width of	Length of	Load 'P'	Flexural
	Beam	Specimen	Specimen	Specimen	(N)	Strength
	(Days)	"a" (mm)	"b" (mm)	(mm)		(N/mm ²⁾
1	3	100	100	400	5540	2.216
2	3	100	100	400	6620	2.648
3	3	100	100	400	6270	2.508

=2.457 N/mm²

Table 6: Age of Beams for 7 Days

S/N	Age of	Depth of	Width of	Length of	Load 'P'	Flexural
	Beam	Specimen	Specimen	Specimen	(N)	Strength
	(Days)	"a" (mm)	"b" (mm)	(mm)		(N/mm^2)
1	7	100	100	400	11600	4,640
-	7	100	100	100	0000	2.052
2		100	100	400	9880	3.952
3	7	100	100	400	11620	4.648

Average Flexural Strength: 4.413 N/mm²

Table 7: Age of Beams for 14 Days

S/N	Age of	Depth of	Width of	Length of	Load 'P'	Flexural
	Beam	Specimen	Specimen	Specimen		Strength
	(Days)	"a" (mm)	"b" (mm)	(mm)	(N)	(N/mm ²⁾
1	14	100	100	400	12870	5.148
2	14	100	100	400	11950	4.780
3	14	100	100	400	6280	2.512

N/mm²

Average Flexural Strength: _____

N/B:

At 3 days, Flexural Strength = 2.457 N/mm^2

At 7 days, Flexural Strength =4.413 N/mm²

At 14 days, Flexural Strength =4.147 N/mm²

Flexural Test for Steel (St) Reinforced Samples(Beams)

No	THREE (3) BEAMS PER AGE OF SAMPLE.						
beams:		C25					
Mixed	proportion	&	how	measured:			
	ORDIN	ARY PORTLAND CEMENT	F				
Туре		of		cement:			
		CRUSHED AGGREGA	ATE (<u></u>				
Coarse	aggregate	(type SHARP SAND (4.7	of <u>5MM-</u> 63µ)	grading):			

Fine	aggregate	(type		of	grading):
Mix	AYERS, 25 BLOWS			Hand	Mixed: Mechanical
Details of mixed: _ 1983.	HYS 10		(compaction)	to British	standard 1880, 108,
Method	IMMERSION	of			curing:
	Formula used: F	$=\frac{PL}{bd^2}$	-	Eqn 6	
Where:					
F = flexural Strength	1				
P= failure load (N)					
l= length of the bear	n				
b= Breadth of the sp	ecimen				

d= depth (height)

Table 8: Age of Beams for 3 Days

S/N	Age of	Depth of	Width of	Length of	Load 'P'	Flexural
	Beam	Specimen	Specimen	Specimen		Strength
	(Days)	"a" (mm)	"b" (mm)	(mm)	(N)	(N/mm ²⁾
1	3	100	100	400	10150	4.060
2	3	100	100	400	10131	4.050
3	3	100	100	400	10425	4.170

Average Flexural Strength: = 4.094 N/mm²

Table 9: Age of Beams for 7 Days

S/N	Age of	Depth of	Width of	Length of	Load 'P'	Flexural
	Beam	Specimen	Specimen	Specimen	(KN)	Strength
	(Days)	"a" (mm)	"b" (mm)	(mm)		(N/mm ²⁾

1	7	100	100	400	12000	4.80
2	7	100	100	400	12970	5.188
3	7	100	100	400	12710	5.084

Average Flexural Strength: = 5.024 N/mm²

Table 10: Age of Beams for 14 Days

S/N	Age of	Depth of	Width of	Length of	Load 'P'	Flexural
	Beam	Specimen	Specimen	Specimen	(N)	Strength
	(Days)	"a" (mm)	"b" (mm)	(mm)		(N/mm ²⁾
1	14	100	100	400	25380	10.152
2	14	100	100	400	18050	7.220
3	14	100	100	400	29270	11 209
3	14	100	100	400	28270	11.308

Average Flexural Strength: ______ ^{=9.56} N/mm²

N/B:

At 3 days, Flexural Strength = 4.094 N/mm^2

At 7 days, Flexural Strength = 5.024 N/mm²

At 14 days, Flexural Strength =9.56 N/mm²

Heated and Unheated Samples for Basalt Fibre (Bs)

No		beams:		
Mixed	proportion	&	how	measured:
	ORDINA	RY PORTLAND CEMEN	IT	
Туре		of		cement:
		CRUSHED AGGRE	GATE (<u>4</u>)	

Coarse	aggregate	e	(typ) SHARP S	e <u>AND (4.75MM-</u> 63µ	of !)	grading):
Fine	aggregate		(type		of	grading):
Mixing time: Mix	3 LAYERS, 25 BLC				_ Hand	Mixed: Mechanical
Details of mixed 1983.	:			(compaction) to	British	standard 1880, 108,
Weight Fibre:		IMMERSION	of			Basalt
Method			of			curing:
Formula used: <i>F</i> =	$=\frac{PL}{bd^2}$ -	Eqn 7				
Where:						
F = flexural Stren	gth					
P= failure load (N	J)					
l= length of the be	eam					
b= Breadth of the	specimen					
d= depth (height)						

Table 11: Tables for Heated Samples

S/N	Age of	Depth of	Width of	Length of	Load 'P'	Flexural
	Specimen	Specimen	Specimen	Specimen		Strength
	(Days)	"a" (mm)	"b" (mm)	(mm)	(N)	(N/mm ²⁾
1	28	100	100	400	8240	3.296
2	28	100	100	400	6520	2.608
3	28	100	100	400	6840	2.736

Average Flexural Strength: = 2.880 N/mm²

S/N	Age of	Depth of	Width of	Length of	Load 'P'	Flexural
	Specimen (Days)	Specimen "a" (mm)	Specimen "b" (mm)	Specimen (mm)	(N)	Strength (N/mm ²⁾
1	28	100	100	400	6170	2.468
2	28	100	100	400	6100	2.400
3	28	100	100	400	6150	2.460

Average Flexural Strength: = 2.456 N/mm²

N/B:

At 28 days, heated samples' Flexural Strength = 2.880	N/mm ²
At 28 days, unheated samples' Flexural Strength =2.456	N/mm ²

Table 13: Table for Heated Samples

Heated and Unheated Samples with Steel (St) Reinforcement

Data Collection and Tabulation

No		THREE (3) BEAMS PER AGE OF SAMPLE				
		C25				
Mixed	proportion	&	how	measured:		
	ORDI	NARY PORTLAND CEMENT				
Туре		of		cement:		
		CRUSHED AGGREGA	TE (<u>3"</u>)			
Coarse	aggregate	(type	of	grading):		
		SHARP SAND (4.75	<u>MM-</u> 63µ)			
Fine	aggregate	(type	of	grading):		
Mixing time:			Hand Mi	xed: Mechanical		
Mix	3 LAYERS, 25 BLOWS					
Details of mixed 1983.	l:	(compac	ction) to British star	ndard 1880, 108,		

Size reinforcement: IM	of		steel
Method	of		curing:
Formula used: FOR FLEXURAL i.e.	$F = \frac{PL}{bd^2}$	- Eqn 8	
Where:			
F = flexural Strength			
P= failure load (N)			
l= length of the beam			
b= Breadth of the specimen			
d= depth (height)			

 Table 14: Table for Heated Samples

S/N	Age of	Depth of	Width of	Length of	Load 'P'	Flexural
	Specimen	Specimen	Specimen	Specimen		Strength
	(Days)	"a" (mm)	"b" (mm)	(mm)	(N)	(N/mm ²⁾
1	28	100	100	400	21170	8.468
2	28	100	100	400	22640	9.056
3	28	100	100	400	20590	8.236

= 8.587 N/mm²

Average Flexural Strength:

S/N	Age of	Depth of	Width of	Length of	Load 'P'	Flexural
	Specimen	Specimen	Specimen	Specimen	(N)	Strength
	(Days)	"a" (mm)	"b" (mm)	(mm)		(N/mm ²⁾
1	28	100	100	400	23100	9.240
2	28	100	100	400	23320	9.328

TABLE 15:FOR UNHEATED SAMPLES

Age (days)	Flexural strength of basalt fixed samples (N/mm ²)	Flexural strengths of steel reinforced samples (N/mm ²)
3	2.457	4.094
7	4.705	5.024
14	4.147	9.56
28(i)(heated)	2.880	8.587
28(ii)(unheated)	2.456	7.685

	3	28	100	100	400	11220	4.488
--	---	----	-----	-----	-----	-------	-------

Average Flexural Strength: <u>= 7.685</u> N/mm²

N/B:

At 28 days, heated samples' Flexural Strength = 8.587 N/mm²

At 28 days, unheated samples' Flexural Strength =7.685 N/mm²

Comparing flexural strength test results for basalt fibre and reinforced concrete beam samples

4.0: Results and Discussion

Tables 5 - 7 showed the flexural strength (N/mm²) while tables 11 to 15 showed the results for theheated and unheated samplesof beams for various ages. At 28 days, heated samples' flexural strength was 8.587N/mm². At 28 days, unheated samples' flexural strength was 7.685N/mm^{2.} At 3 days, flexural strength was 4.094N/mm² 7 days, flexural strength was 5.024 N/mm²At 14 days. flexural strength was 9.56N/mm²At 3 days, flexural strength was 2.457 N/mm². At 7 days, flexural strength was 4.413N/mm² and at 14 days, flexural strength was4.147 N/mm^2

5.0: Conclusion and recommendations

In respect to this study carried out on the performance comparison between basalt fibre and steel in concrete, the various tests carried out showed that although both basalt fibre and steel are viable for use in concrete construction work, as they increase the strength of the structure; it is important to note that steel reinforced structures provides more strength to a structure. It was also concluded that hence; using grade C₂O of ratio 1:1:5:3, whose specification indicates that for flexural strength, value should be three to three point five (3-3.5) N/mm² (pure concrete mix), adding basalt fibre or steel bars, among other functions; makes it develop more strength.

Recommendation

- Flexural test on the beam samples both with mixture of basalt fibre and reinforcement are adequate for use in concrete structures.
- It is also recommended that, though it is considered more expensive, heated samples at 28days old (also known as the peak of the sample strength) will provide more strength to

a concrete construction, either with the use of basalt fibre or steel bars.

Acknowledgement

The authors wish to thank the Tertiary Education Trust-Fund (TET Fund), for sponsoring this project under the Institution Based Research, IBR

References

- Aina and Wahab (2011): "Construction Procurement Systems: influencing Factors for Nigerian Indigenous Contractors Project Planning".
- Babu, K. G. and Babu, D. S. (2003): "The behavior of Lightweight expanded polystyrene
- Babu, K. G. and Babu, D. S. and Tiong-Haun,
 W. (2006): "Effect of expanded polystyrene size on strength and moisture migration characteristics of lightweight concrete". Cement and concrete composite vol. 28, no. 6.
- Babu, K. G., Babu, D. S. and Tiong-Haun, W.
 (2005): "Properties of lightweight expanded beads". Civil Engineering monograph. No. C.E. 93/1 M.E. University of Technology,
- Cheng B. and Liu, J. (2007): "Mechanical Properties of polymer – modified concrete containing expanded polystyrene beads", construction of building materials, vol. 21 no.1
- Compressive strength: experimental investigation and modelling". Mechanics of concrete containing
- silica fume". Cement and concrete research, vol. 33, no. 5.
- Herki, B.A., Khatib, J. M. and Negim, E. M. (2013). "Lightweight concrete made from waste polystyrene and fly ash".

World Applied Science Journal 21(9):1356-1360

- Kageni (2014): "Lighter weight during construction and reduction of selfweight in structures".
- Kosmatka, S. (1985): "compressions vs Flexural strength for quality control of pavements". Materials, vol. 39, no. 3.
 - Miled et al (2004): "Size effects and failure mechanism of an expanded polystyrene concrete".
- Miled, K., Sab, K. and Leroy, R. (2007): "Particle size effect on EPS lightweight concrete
- Nor, H.S. (2019). Application of Expanded Polystyrene (EPS) in buildings and construction: A review. Journal of Applied Polymer Science, 136 (20).
- Omnexus (2020) Expanded Polystyrene (EPS): Ultimate Guide on Foam Insulation Material. Retrieved from omnexus.specialchem.com. polystyrene aggregate concretes containing fly ash". Cement and concrete research vol.35, no. 6
 - Ravindrarajah, S. and Tuck A. J. (1993): "Lightweight concrete with expanded polystyrene
- Ravindrarajah, S. and Tuck A. J. (1994): "Properties of hardened concrete containing treated expanded polystyrene beads". Cement and concrete composites, vol. 16, no. 4.
- Richfield, W. I. (2019) Polystyrene. Retrieved from dielectricmfg.com

Sabha and Ravindrarajah (2004): "Engineering properties of polystyrene aggregate".46 Sydney.

Tamut, T., Praghu, R., Venkatarmana, K., Yaragal, S. C. (2014): "Partial replacement of coarse aggregate by expanded polystyrene beads in concrete". International Journal of Research in Engineering and Te.